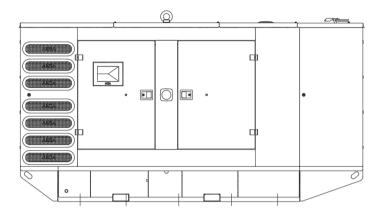
APD400BD



POWER YOUR FUTURE

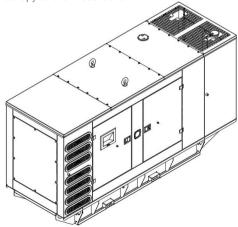
400 kVA / 320kW **POWERED by BAUDOUIN**

DIESEL GENERATING SET 400/230 V - 50 Hz - 3 Phase

	MODEL		APD400BD
Power Pf. 0.8	Standby	kVA	400
		kW	320
	Prime	kVA	365
		kW	292

Standby: Continuous running at variable load for duration of an emergency. No overload is permitted on these ratings. In accordance with ISO 3046. Prime: Continuous running at variable load for unlimited periods with 10% overload available for 1 hour in any 12 hours period. In accordance with ISO 8528, ISO 3046.

- ✓ High quality, reliable and complete power unit
- ✓ Compact design
- ✓ Easy start and maintenance possibility
- ✓ Every generating set is subject to a comprehensive test program which includes full load testing, checking and provision of all control and safety shut down functions testing
- \checkmark Fully engineered with a wide range of options and accessories: Canopy, sound proof canopy and off-road trailer





Manufacturer reserves the right to make changes in model, technical specifications, color, equipment and accessories without prior notice.

ENGINE

BAUDOUIN					
Model		6M21G400/5			
Engine Power Output	kWm	385			
at rated rpm	HP	516			
Aspiration and Cooling		Turbocharged and Aftercooled			
Total Displacement	Litre	12.54			
No. of Cylinders and Build		6 - Inline			
Engine Speed	rpm	1500			
Bore and Stroke	mm×mm	127 × 165			
Compression Ratio		16:1			
Governor		Electronic			
Fuel Consumption at full load	L/hr	82.1			
Fuel Tank Capacity	Litre	470			
Oil Capacity	Litre	40			
Coolant Capacity	Litre	47			
Radiator Cooling Air	m³/min	470			
Air Intake – Engine	m³/min	24			
Exhaust Gas Flow	m³/min	65			

✓ Heavy duty diesel engine

- ✓ Four stroke, water cooled, natural
- ✓ Direct injection fuel system
- ✓ Electronic Governor system
- ✓ 24Vdc starter and charge alternator
- ✓ Replaceable fuel filter, oil filter and dry element air filter
- ✓ Cooling radiator and fan
- ✓ Starter battery (with lead acid) including Rack and Cables
- ✓ Flexible fuel connection hoses and manual oil sump drain valve
- ✓ Industrial capacity exhaust silencer and steel bellows
- ✓ Jacket water heater(at automatic models)
- ✓ Operation manuals and circuit diagram documents

ALTERNATOR

Design	Brushless single bearing, revolving field
Stator	2/3 pitch
Rotor	Single bearing, flexible disc
Insulation System	Class H
Standard Temperature Rise	125 - 163°C Continuous
Exciter Type	Self Excited
Phase Rotation	A (U), B (V), C (W)
Alternator Cooling	Direct drive centrifugal blower fan
AC Waveform Total Harmonic Distortion	No load < 1.5%. Non distorting balanced linear load < 5%
Telephone Influence Factor (TIF)	<50 per NEMA MG1-22.43
Telephone Harmonic Factor (THF)	<2%

✓ Brushless, single bearing system, flexible disc, 4 poles

✓ Insulation class H

✓ Standard degree of protection IP22 (*IP23 is available.)

✓ Self-exciting and self-regulating

- ✓ Impregnation with tropicalized epoxy varnish
- ✓ Solid state Automatic Voltage Regulator
- ✓ Stator winding with 2/3 pitch for improved harmonics

CONTROL SYSTEM

Control supervision and protection panel is mounted on the genset base frame. The control panel is equipped as follows:

1. Auto Mains Failure Control Panel

- Panel equipments:
- ✓ Control with AMF module
- ✓ Static battery charger
- ✓ Emergency stop push button

a) Generating set control module DSE 7320 features:

- The module is used to monitor a mains supply and starts and stops a standby generating set
- ✓ Micro-processor based design
- ✓ Automatic control of mains and generator contactors
- ✓ Monitors engine performance and AC power output
- ✓ LED alarm indication
- ✓ Front panel configuration of timers and alarm trip points
- ✓ Easy push button control STOP/RESET - MANUAL -TEST- AUTO - MUTE ALARM - START

b) Metering via LED display:

- Generator Volts (L-L / L-N)
- ✓ Engine oil pressure (PSI-Bar)
- ✓ Generator Ampere (L1,L2,L3)
- ✓ Engine temperature (° C&° F)
- ✓ Generator Frequency (Hz)
- ✓ Plant battery volts
- ✓ Engine hours run ✓ Mains Volts (Ph-Ph/Ph-N)
- ✓ Generator kVA, kWh
- ✓ Generator kW as % of rated kW setting
- ✓ Generator Cos (σ)

Low and High Battery Volt. ✓ Start and Stop Failure

- ✓ Charge fail
- ✓ Over Current

c) Alarms:

- ✓ Under / Over Generator Voltage
- ✓ Low Oil Pressure
- ✓ Emergency stop
- ✓ High engine temperature

Over and Under Speed

- ✓ kW overload
- ✓ Unbalanced load
- ✓ Independent earth fault trip

d) LED indications

- Four configurable LED's like:
- ✓ Mains available
- ✓ Generator available
- ✓ Mains on load
- ✓ Generator on load

2. Power Outlet Terminal Board Mounted on the Genset Base Frame

OPTIONAL EQUIPMENTS

Diesel Engine

✓Oil heater

Alternator

- 3/4 Pole Output Circuit Breaker
- ✓ Anti-condensation Heater

Panel

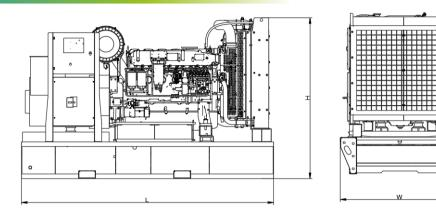
- ✓ Charge ammeter
- ✓ Transfer Switch 3Pole
- ✓ Transfer Switch 4 Pole
- ✓ Earth Fault ,single set

Accessories

- ✓ Bulk fuel tank
- ✓ Automatic filling system
- ✓ Fuel-water separator filter
- ✓ Low fuel level alarm
- ✓ Residential silencer
- ✓ Enclosure or sound proof canopy
- ✓ Trailer
- ✓ Manual oil drain pump
- ✓ Tool kit for maintenance



CHASSIS



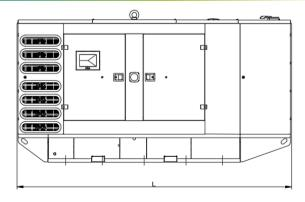
 \checkmark The complete gen-set is mounted as whole on a heavy-duty fabricated, steel base frame

- ✓ Anti-vibration pads are fixed between the engine/alternator feet and the base frame
- ✓ Base frame design incorporates an integral fuel tank (Up to 1000 kVA)
 ✓ The generating set can be lifted or carefully pushed / pulled by the base frame
- Dial type fuel gauge and drain plug on the fuel tank \checkmark
- ✓ Forklift pockets within base frame (up to 500kVA)

DIMENSIONS

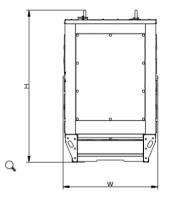
OPEN TYPE						
DIMENSIONS (L \times W \times H)	mm	2994x1300x1815				
DRY WEIGHT	kg	2760				
SOUN	D ATTENU	IATED TYPE				
SOUN DIMENSIONS (L×W×H)	D ATTENU	ATED TYPE 3933x1356x2176				

CANOPY





- Without welding assembly \checkmark
- ✓ Doors on each side
- ✓ All metal canopy parts are painted by electrostatic polyester powder paint



- ✓ Exhaust silencer is protected against environment influences \checkmark
- Thermally insulated engine exhaust system \checkmark Emergency stop push button is installed outside of the canopy
- Easy lifting and moving \checkmark
- ✓ Easy maintenance and operation

Aksa Power Generation Ruzgarlibahce Mahallesi - Özalp Cikmazi No:10 34805 Kavacik Beykoz - Istanbul / Turkey Tel:+90 212 444 46 30 E-mail: aksa@aksapowergen.com www.aksapowergen.com Aksa Power Generation is a member of a KAZANCI HOLDING WWW.aksa.com.tr