APD125MP-6

88 Perkins





92 kVA / 92 kW **POWERED by PERKINS**

DIESEL GENERATING SET 220/110V-60 Hz

	MODEL		APD125MP-6
Power Pf. 1.0	Standby	kVA	92
		kW	92
	Prime	kVA	83.6
		kW	83.6

Standby: Continuous running at variable load for duration of an emergency. No overload is permitted on these ratings. In accordance with ISO 3046. Prime: Continuous running at variable load for unlimited periods with 10% overload available for 1 hour in any 12 hour period. In accordance with ISO 8528, ISO 3046.

✓ High quality, reliable and complete power unit

✓ Compact design

✓ Easy start and maintenance possibility

- ✓ Every generating set is subject to a comprehensive test program which includes full load testing, checking and provision of all control and safety shut down functions testing
- ✓ Fully engineered with a wide range of options and accessories: Canopy, sound proof canopy and on-road trailer



Manufacturer reserves the right to make changes in model, technical specifications, color, equipment and accessories without prior notice.

45001

14001

9001

PERKINS						
Model		1104C-44TAG2				
Engine Power Output	kWm	117.5				
at rated rpm	HP	157.57				
Aspiration and Cooling		Turbocharged, air-to-air charge cooled				
Total Displacement	Litre	4.4				
No. of Cylinders and Build		4 - Inline				
Engine Speed	rpm	1800				
Bore and Stroke	mmxmm	105x127				
Compression Ratio		18.23:1				
Governor		Electronic				
Fuel Consumption at full load	L/hr	26.9				
Fuel Tank Capacity	Litre	180				
Oil Capacity	Litre	8				
Coolant Capacity	Litre	12.6				
Radiator Cooling Air	m³/min	225.6				
Air Intake – Engine	m³/min	7.8				
Exhaust Gas Flow	m³/min	20.4				

✓ Heavy duty Perkins diesel engine

✓ Four stroke, water cooled

Direct injection fuel system \checkmark

✓ Electronic Governor system

✓ 12/24 V D.C. starter and charge alternator

✓ Replaceable fuel filter, oil filter and dry element air filter

✓ Cooling radiator and fan

✓ Starter battery (with lead acid) including Rack and Cables

✓ Flexible fuel connection hoses and manual oil sump drain valve

✓ Industrial capacity exhaust silencer and steel bellows

✓ Jacket water heater(at automatic models)

✓ Operation manuals and circuit diagram documents

ALTERNATOR

Design	Brushless single bearing, revolving field
Stator	2/3 pitch
Rotor	Single bearing, flexible disc
Insulation System	Class H
Standard Temperature Rise	125 - 163°C Continuous
Exciter Type	Self Excited
Phase Rotation	B (V), C (W)
Alternator Cooling	Direct drive centrifugal blower fan
AC Waveform Total Harmonic Distortion	No load < 1.5%. Non distorting balanced linear load < 5%
Telephone Influence Factor (TIF)	<50 per NEMA MG1-22.43
Telephone Harmonic Factor (THF)	<2%

✓ Brushless, single bearing system, flexible disc, 4 poles

✓ Insulation class H

Standard degree of protection IP21 (*IP22/IP23 is available.) \checkmark

✓ Impregnation with tropicalised epoxy varnish

✓ Self-exciting and self-regulating

Solid state Automatic Voltage Regulator
Stator winding with 2/3 pitch for improved harmonics

CONTROL SYSTEM

Control supervision and protection panel is mounted on the genset base frame. The control panel is equipped as follows:

Generator kVA

Generator kW

Generator Cos (o)

1. Auto Mains Failure Control Panel

- Panel equipments:
- ✓ Control with AMF module
- ✓ Static battery charger
- ✓ Emergency stop push button

a) Generating set control module DSE6120 features:

- ✓ The module is used to monitor main supply and starts and stops of a standby generating set
- ✓ Micro-processor based design
- ✓ Automatic control of main and generator contactors
- ✓ Monitors engine performance and AC power output LED alarm indication
- ✓ Front panel configuration of timers and alarm trip points
- ✓ 4 configurable analogue/digital inputs, 8 configurable digital inputs
- ✓ 6 configurable DC outputs
- Easy push button control STOP/RESET - MANUAL - AUTO - TEST – START

b) Metering via LCD display:

- ✓ Generator Volts (L-L / L-N)
- ✓ Engine oil pressure (PSI-Bar)
- ✓ Generator Ampere (L1,L2,L3)
- ✓ Engine temperature (° C&° F)
- ✓ Generator Frequency (Hz)
- ✓ Plant battery volts
- ✓ Engine hours run
- ✓ Mains Volts (Ph-Ph/Ph-N)



c) Alarms:

- Over and Under Speed
- ✓ Low and High Battery Volt.
- ✓ Start and Stop Failure
- ✓ Charge fail
- ✓ Over Current
- ✓ Under / Over Generator Voltage
- Low Oil Pressure
- ✓ Emergency stop
- ✓ High engine temperature
- d) LED indications
- ✓ Mains available
- ✓ Generator available
- ✓ Mains on load
- ✓ Generator on load

2. Power Outlet Terminal Board Mounted on the Gen-set Base Frame

OPTIONAL EQUIPMENTS

Diesel Engine

✓Oil heater

Alternator

- ✓ 3/4 Pole Output Circuit Breaker
- ✓ Anti-condensation Heater

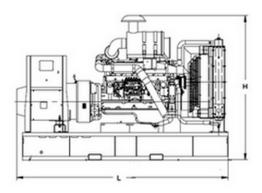
Panel

- ✓ Charge ammeter
- ✓ Transfer Switch 3Pole
- ✓ Transfer Switch 4 Pole
- ✓ Earth Fault ,single set

Accessories

- ✓ Bulk fuel tank
- ✓ Automatic filling system
- ✓ Fuel-water separator filter
- ✓ Low fuel level alarm
- ✓ Residential silencer
- ✓ Enclosure or sound proof canopy
- ✓ Trailer
- ✓ Manual oil drain pump
- ✓ Tool kit for maintenance

CHASSIS

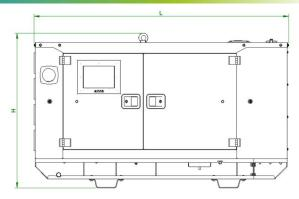


- ✓ The complete gen-set is mounted as whole on a heavy-duty fabricated, steel base frame
- Anti-vibration pads are fixed between the engine/ alternator feet and the base frame \checkmark
- Base frame design incorporates an integral fuel tank (Up to 1000 kVA) \checkmark
- \checkmark The generating set can be lifted or carefully pushed / pulled by the base frame
- ✓ Dial type fuel gauge and drain plug on the fuel tank
- ✓ Forklift pockets within base frame (up to 500kVA)


DIMENSIONS

OPEN TYPE						
DIMENSIONS (LxWxH)	mm	2015x950x1350				
DRY WEIGHT	kg	1080				
SOUND ATTENUATED TYPE						
SOUN	D ATTENU	ATED TYPE				
SOUN DIMENSIONS (LxWxH)	D ATTENU	ATED TYPE 2282x1008x1532				

CANOPY



- All canopy parts are designed with modular principles \checkmark
- ✓ Without welding assembly
- ✓ Doors on each side
- ✓ All metal canopy parts are painted by electrostatic polyester powder paint



- Exhaust silencer is protected against environment influences √ Thermally insulated engine exhaust system
- ✓ Emergency stop push button is installed outside of the canopy
- ✓ Easy lifting and moving
- ✓ Easy maintenance and operation

Aksa Power Generation Ruzgarlibahce Mahallesi - Özalp Cikmazi No:10 34805 Kavacik Beykoz - Istanbul / Turkey Tel:+90 212 444 46 30 E-mail: aksa@aksapowergen.com www.aksapowergen.com Aksa Power Generation is a member of a www.aksa.com.tr

 \checkmark

