APD-EPAP350









350 – 320 kW POWERED by PERKINS

DIESEL GENERATING SET 480/277 V, 208/120V - 60 Hz

MODEL			APD-EPAP350
Power Pf. 0.8	Standby	kVA	437.5
		kW	350
	Prime	kVA	400
		kW	320

Standby: Continuous running at variable load for duration of an emergency. No overload is permitted on these ratings. In accordance with ISO 3046.

Prime: Continuous running at variable load for unlimited periods with 10% overload available for 1 hour in any 12 hour period. In accordance with ISO 8528,ISO 3046.

- · High quality, reliable and complete power unit
- Compact design
- · Easy start and maintenance possibility
- Every generating set is subject to a comprehensive test program which includes full load testing and checking and providing
 of all control and safety shut down functions testing
- · Full engineered with a wide range of options and accessories: Canopy, sound proof canopy and on road trailer

ENGINE

- · Heavy duty Perkins diesel engine
- · Four stroke, water cooled, turbocharged
- Direct injection fuel system
- ECM governor system
- Replaceable fuel filter, oil filter and dry element air filter
- · Cooling radiator and fan
- Starter battery (with lead acid) including Rack and Cables
- Flexible fuel connection hoses and manual oil sump drain valve
- Industrial capacity exhaust silencer and steel bellows
- Jacket water heater(at automatic models)
- Operation manuals and circuit diagram documents

ALTERNATOR

- Brushless, single bearing system, flexible disc, 4 poles
- Insulation class H
- Standard degree of protection IP21 (*IP22/IP23 is avail.)
- · Self-exciting and self-regulating

- · Impregnation with tropicalised epoxy varnish
- Solid state Automatic Voltage Regulator
- Stator winding with 2/3 pitch for improved harmonics









Manufacturer reserves the right to make changes in model, technical specifications, color, equipment and accessories without prior notice.

ENGINE



PERKINS						
Model		2206D-E13TAG2				
EPA Certification		TIER 3				
Engine Power Output at rated rpm	BHP kWm HP	510.9 381 518.4				
Aspiration and Cooling		Turbo charged				
Total Displacement	Cu.in. Litre	762.7 12.5				
No. of Cylinders and Build		6-Inline				
Engine Speed	rpm	1800				
Bore and Stroke	inches mmxmm	5.11x6.18 130x157				
Compression Ratio		16.3:1				
Governor		ECM				
Starter Motor Voltage		24 V				
Fuel Consumption @ 100 % load		22.97				
Fuel Consumption @ 75% load	gal/hr	17.67				
Fuel Consumption @ 50% load	Ĭ	12.67				
Fuel Consumption @ 25% load		N/A				
Fuel Tank Capacity	gal. Litre	N/A				
Oil Capacity	gal. Litre	10.5 40				
Coolant Capacity	gal. Litre	13.57 51.4				
Radiator Cooling Air	cfm m³/min	27827.9 788				
Air Intake – Engine	cfm m³/min	886.3 25.1				
Exhaust Gas Flow	cfm m³/min	2524.9 71.5				
Standard operating temp degree of radiator	° C	40				
Sound Level @1 meter / @ 7 meter	dB	88.7/80.6				

ALTERNATOR

Model	Marathon-GM-8.6-4
Size(mm)	365x292x375
Design	Brushless single bearing, revolving field
Stator	2/3 pitch
Rotor	Single bearing, flexible disc
Insulation System	Class H
Standard Temperature Rise	125 °C Prime / 150 °C Stand by
Exciter Type	Self Excited(PMG excitation is optional)
Phase Rotation	A (U), B (V), C (W)
Alternator Cooling	Direct drive centrifugal blower fan
AC Waveform Total Harmonic Distortion	No load < 1.5%. Non distorting balanced linear load < 5%
Telephone Influence Factor (TIF)	<50 per NEMA MG1-22.43
Telephone Harmonic Factor (THF)	<2%

CONTROL SYSTEM

Control supervision and protection panel is mounted on the genset base frame. The control panel is equipped as follows:

1. Auto Mains Failure Control Panel

Panel equipments:

- ✓ Control with AMF module
- ✓ Static battery charger
- ✓ Emergency stop push button



DSE 7320

a) Generating set control module DSE 7320 features:

- The module is used to monitor a mains supply and starts and stops a standby generating set
- ✓ Micro-processor based design
- ✓ Automatic control of mains and generator contactors
- ✓ Monitors engine performance and AC power output
- ✓ LED alarm indication
- ✓ Front panel conguration of timers and alarm trip points
- ✓ Easy push button control STOP/RESET - MANUAL -TEST- AUTO - MUTE ALARM - START

b) Metering via LED display:

- ✓ Generator Volts (L-L / L-N)
- ✓ Engine oil pressure (PSI-Bar)
- √ Generator Ampere (L1,L2,L3)
- ✓ Engine temperature (° C&° F)
- ✓ Generator Frequency (Hz)
- ✓ Plant battery volts
- ✓ Engine hours run
- ✓ Mains Volts (Ph-Ph/Ph-N)
- ✓ Generator kVA, kWh
- ✓ Generator kW as % of rated kW setting
- ✓ Generator Cos (σ)

c) Alarms:

- ✓ Over and Under Speed
- ✓ Low and High Battery Volt.
- √ Start and Stop Failure
- √ Charge fail
- ✓ Over Current
- ✓ Under / Over Generator Voltage
- ✓ Low Oil Pressure
- √ Emergency stop
- √ High engine temperature
- √ kW overload
- ✓ Unbalanced load
- ✓ Independent earth fault trip

d) LED Indications

Four configurable LED's like:

- ✓ Mains available
- √ Generator available
- ✓ Mains on load
- ✓ Generator on load

2. Power Outlet Terminal Board Mounted on the Gen-set Base frame

OPTIONAL EQUIPMENTS

Diesel Engine

✓ Oil heater

Alternator

- √ 3/4 Pole Output Circuit Breaker
- ✓ Anti-condensation Heater

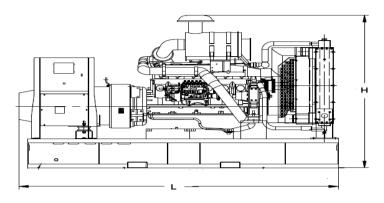
Panel

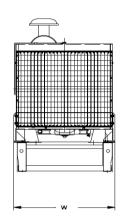
- ✓ Charge ammeter
- ✓ Transfer Switch 3 Pole
- ✓ Transfer Switch 4 Pole
- ✓ Earth Fault ,single set

Accessories

- ✓ Bulk fuel tank
- ✓ Automatic filling system
- ✓ Low fuel level alarm
- ✓ Residential silencer
- ✓ Enclosure or sound proof canopy
- ✓ Trailer
- ✓ Manual oil drain pump
- ✓ Tool kit for maintenance
- √ Fuel-water separator

CHASSIS



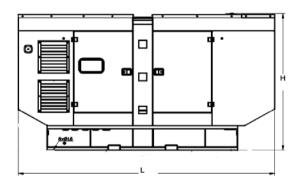


- √ The complete gen-set is mounted as whole on a heavy-duty fabricated, steel base frame
- ✓ Anti-vibration pads are fixed between the engine/ alternator feet and the base frame
- ✓ Base frame design incorporates an integral fuel tank (Up to 750 kVA) NON -UL
- The generating set can be lifted or carefully pushed/ pulled by the base frame
- ✓ Dial type fuel gauge and drain plug on the fuel tank
- ✓ Forklift pockets within base frame (up to 500kVA)

DIMENSIONS

OPEN TYPE							
DIMENSIONS (LxWxH)	inches mm	<u>116.8x45.3x77.87</u> 2967x1150x1978					
DRY WEIGHT	Lb. Kg	6498 2947					
SOUND ATTENUATED TYPE							
DIMENSIONS (LxWxH)	inches mm	<u>177.1x57.6x88.31</u> 4500x1463x2243					
DRY WEIGHT	Lb. Kg	8106 3677					

CANOPY



- ✓ All canopy parts are designed with modular principles
- Without welding assembly
- ✓ Doors on each side
- ✓ All metal canopy parts are painted by electrostatic polyester powder paint
- Exhaust silencer is protected against environment influences
- Thermally insulated engine exhaust system
- Emergency stop push button is installed outside of the canopy
- Easy lifting and moving
- Easy maintenance and operation

AKSA USA

371 Exchange Street West Monroe, LA 71292 Tel:+1 318 855 8377 Fax:+1 318 855 8381

E-mail: sales@aksausa.com www.aksausa.com

Aksa Power Generation is a member of KAZANCI HOLDING