

POWER YOUR FUTURE

S POWER GENERATION

625 kVA / 500 kW POWERED by CUMMINS

DIESEL GENERATING SET 220/127V-60 Hz

MODEL			APD625C-6
Power Pf. 0.8	Standby	kVA	625
		kW	500
	Prime	kVA	568
		kW	454.4

Standby: Continuous running at variable load for duration of an emergency. No overload is permitted on these ratings. In accordance with ISO 3046. Prime: Continuous running at variable load for unlimited periods with 10% overload available for 1 hour in any 12 hour period. In accordance with ISO 8528,ISO 3046.

- ✓ High quality, reliable and complete power unit
- ✓ Compact design
- ✓ Easy start and maintenance possibility
- ✓ Every generating set is subject to a comprehensive test program which includes full load testing, checking and provision of all control and safety shut down functions testing
- ✓ Fully engineered with a wide range of options and accessories: Canopy, sound proof canopy and on-road trailer





Manufacturer reserves the right to make changes in model, technical specifications, color, equipment and accessories without prior notice.

ENGINE

CUMMINS					
Model		QSZ13-G11			
Engine Power Output	kWm	532			
at rated rpm	HP	754			
Aspiration and Cooling		Turbocharged and Charge Air Cooled			
Total Displacement	Litre	13			
No. of Cylinders and Build		6- Inline			
Engine Speed	rpm	1800			
Bore and Stroke	mmxmm	130x163			
Compression Ratio		17:1			
Governor		Electronic			
Fuel Consumption at full load	L/hr	121			
Fuel Tank Capacity	Litre	OPEN:850 / CANOPY:1000			
Oil Capacity	Litre	78			
Coolant Capacity	Litre	86.1			
Radiator Cooling Air	m³/min	720			
Air Intake – Engine	m³/min	36.9			
Exhaust Gas Flow	m³/min	110.28			

✓ Heavy duty Cummins diesel engine

✓ Four stroke, water cooled, Turbocharged and Charge Air Cooled ✓ Starter battery (with lead acid) including Rack and Cables

✓ Direct injection fuel system

✓ Electronic Governor system

- ✓ 12/24 V D.C. starter and charge alternator
- ✓ Replaceable fuel filter, oil filter and dry element air filter

✓ Cooling radiator and fan

✓ Flexible fuel connection hoses and manual oil sump drain valve

✓ Industrial capacity exhaust silencer and steel bellows

✓ Jacket water heater(at automatic models)

✓ Operation manuals and circuit diagram documents

ALTERNATOR

Design	Brushless single bearing, revolving field
Stator	2/3 pitch
Rotor	Single bearing, flexible disc
Insulation System	Class H
Standard Temperature Rise	125 - 163°C Continuous
Exciter Type	Self Excited
Phase Rotation	A (U), B (V), C (W)
Alternator Cooling	Direct drive centrifugal blower fan
AC Waveform Total Harmonic Distortion	No load < 1.5%. Non distorting balanced linear load < 5%
Telephone Influence Factor (TIF)	<50 per NEMA MG1-22.43
Telephone Harmonic Factor (THF)	<2%

✓ Brushless, single bearing system, flexible disc, 4 poles

✓ Insulation class H

✓ Standard degree of protection IP21 (*IP22/IP23 is available.)

✓ Self-exciting and self-regulating

✓ Impregnation with tropicalised epoxy varnish

✓ Solid state Automatic Voltage Regulator

✓ Stator winding with 2/3 pitch for improved harmonics

CONTROL SYSTEM

Control supervision and protection panel is mounted on the genset base frame. The control panel is equipped as follows:

1. Auto Mains Failure Control Panel

Panel equipments:

- ✓ Control with AMF module
- ✓ Static battery charger
- ✓ Emergency stop push button

a) Generating set control module DSE 7320 features:

✓The module is used to monitor a mains supply and starts and stops a standby generating set

- ✓ Micro-processor based design
- ✓Automatic control of mains and generator contactors
- $\checkmark {\sf Monitors}$ engine performance and AC power output
- ✓LED alarm indication
- ✓ Front panel configuration of timers and alarm trip points
- Easy push button control STOP/RESET - MANUAL –TEST- AUTO – MUTE ALARM – START

b) Metering via LED display:

- ✓ Generator Volts (L-L / L-N)
- ✓ Engine oil pressure (PSI-Bar)
- ✓ Generator Ampere (L1,L2,L3)
- ✓ Engine temperature (° C&° F)
- ✓ Generator Frequency (Hz)
- ✓ Plant battery volts
- ✓ Engine hours run
- ✓ Mains Volts (Ph-Ph/Ph-N)
- ✓ Generator kVA, kWh
- ✓ Generator kW as % of rated kW setting
- ✓ Generator Cos (σ)

c) Alarms:

- ✓ Over and Under Speed
- ✓ Low and High Battery Volt.
- ✓ Start and Stop Failure
- ✓ Charge fail
- ✓ Over Current
- ✓ Under / Over Generator Voltage

DSE 7320

- ✓ Low Oil Pressure
- ✓ Emergency stop
- ✓ High engine temperature
- ✓ kW overload
- ✓ Unbalanced load
- ✓ Independent earth fault trip

d) LED indications

- Four configurable LED's like:
- ✓ Mains available
- ✓ Generator available
- ✓ Mains on load
- ✓ Generator on load

2. Power Outlet Terminal Board Mounted on the Genset Base Frame

OPTIONAL EQUIPMENTS

Diesel Engine

✓ Oil heater

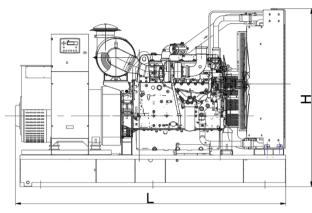
Alternator

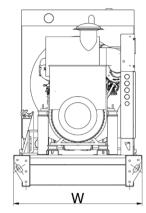
- ✓ 3/4 Pole Output Circuit Breaker
- ✓ Anti-condensation Heater
- Panel
- ✓ Charge ammeter
- ✓ Transfer Switch 3 Pole
- ✓ Transfer Switch 4 Pole
- ✓ Earth Fault ,single set

Accessories

- ✓ Bulk fuel tank
- ✓ Automatic filling system
- ✓ Fuel-water separator filter
- ✓ Low fuel level alarm
- ✓ Residential silencer
- Enclosure or sound proof canopy
- ✓ Trailer
- $\checkmark\,$ Manual oil drain pump
- ✓ Tool kit for maintenance

CHASSIS



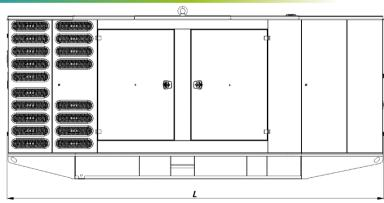


- \checkmark The complete gen-set is mounted as whole on a heavy-duty fabricated, steel base frame
- ✓ Anti-vibration pads are fixed between the engine/ alternator feet and the base frame
- ✓ Base frame design incorporates an integral fuel tank (Up to 1000 kVA)
 ✓ The generating set can be lifted or carefully pushed / pulled by the base frame
- Dial type fuel gauge and drain plug on the fuel tank \checkmark
- ✓ Forklift pockets within base frame (up to 500kVA)

DIMENSIONS

OPEN TYPE							
DIMENSIONS (LxWxH)	mm	3260x1550x2148					
DRY WEIGHT	kg	3480					
SOUND ATTENUATED TYPE							
DIMENSIONS (LxWxH)	mm	5813x1606x2652					
DRY WEIGHT	kg	5200					

CANOPY





- ✓ All canopy parts are designed with modular principles
- Without welding assembly ✓
- Doors on each side
- All metal canopy parts are painted by electrostatic √ polyester powder paint
- Exhaust silencer is protected against environment influences \checkmark Thermally insulated engine exhaust system ~
- √ Emergency stop push button is installed outside of the canopy
- ✓ Easy lifting and moving
- √ Easy maintenance and operation

Aksa Power Generation Ruzgarlibahce Mahallesi - Özalp Cikmazi No:10 34805 Kavacik Beykoz - Istanbul / Turkey Tel:+90 212 444 46 30 E-mail: aksa@aksapowergen.com www.aksapowergen.com Aksa Power Generation is a member of KAZANCI HOLDING WWW.aksa.com.tr