APD550PE

Berkins





550kVA / 440 kW POWERED by PERKINS

DIESEL GENERATING SET 400/230 V - 50 Hz

	MODEL		APD550PE
Power Pf. 0.8	Standby	kVA	550
		kW	440
	Prime	kVA	500
		kW	400

Standby: Continuous running at variable load for duration of an emergency. No overload is permitted on these ratings. In accordance with ISO 3046. Prime: Continuous running at variable load for unlimited periods with 10% overload available for 1 hour in any 12 hour period. In accordance with ISO 8528,ISO 3046.

 \checkmark High quality, reliable and complete power unit

- ✓ Compact design
- ✓ Easy start and maintenance possibility
- Every generating set is subject to a comprehensive test program which includes full load testing, checking and provision of all control and safety shut down functions testing
- ✓ Fully engineered with a wide range of options and accessories: Canopy, sound proof canopy and on-road trailer



Manufacturer reserves the right to make changes in model, technical specifications, color, equipment and accessories without prior notice.

ENGINE

PERKINNS					
Model		2506A-E15TAG2			
Engine Power Output	kWm	495			
at rated rpm	HP	663.5			
Aspiration and Cooling		turbocharged, air to air charge cooling			
Total Displacement	Litre	15.2			
No. of Cylinders and Build		6- Inline			
Engine Speed	rpm	1500			
Bore and Stroke	mmxmm	137x171			
Compression Ratio		16:1			
Governor		ECM			
Fuel Consumption at full load	L/hr	100			
Fuel Tank Capacity	Litre	Open: 870/Canopy: 893			
Oil Capacity	Litre	62			
Coolant Capacity	Litre	58			
Radiator Cooling Air	m³/min	660			
Air Intake – Engine	m³/min	36.6			
Exhaust Gas Flow	m³/min	98			

✓ Heavy duty Perkins diesel engine

✓ Four stroke, water cooled, turbocharged & intercooled

✓ Direct injection fuel system

✓ ECM Governor system

- ✓ 12/24 V D.C. starter and charge alternator
- ✓ Replaceable fuel filter, oil filter and dry element air filter
- Cooling radiator and fan \checkmark

Starter battery (with lead acid) including Rack and Cables \checkmark

- Flexible fuel connection hoses and manual oil sump drain valve
 Industrial capacity exhaust silencer and steel bellows
- Jacket water heater(at automatic models) \checkmark
- ✓ Operation manuals and circuit diagram documents

ALTERNATOR

Design	Brushless single bearing, revolving field
Stator	2/3 pitch
Rotor	Single bearing, flexible disc
Insulation System	Class H
Standard Temperature Rise	125 - 163°C Continuous
Exciter Type	Self Excited
Phase Rotation	A (U), B (V), C (W)
Alternator Cooling	Direct drive centrifugal blower fan
AC Waveform Total Harmonic Distortion	No load < 1.5%. Non distorting balanced linear load < 5%
Telephone Influence Factor (TIF)	<50 per NEMA MG1-22.43
Telephone Harmonic Factor (THF)	<2%

✓ Brushless, single bearing system, flexible disc, 4 poles

✓ Insulation class H

✓ Standard degree of protection IP21 (*IP22/IP23 is available.)

✓ Self-exciting and self-regulating

✓ Impregnation with tropicalised epoxy varnish

 \checkmark Solid state Automatic Voltage Regulator

✓ Stator winding with 2/3 pitch for improved harmonics

Control supervision and protection panel is mounted on the genset base frame. The control panel is equipped as follows:

1. Auto Mains Failure Control Panel

Panel equipments:

- ✓ Control with AMF module
- ✓ Static battery charger
- ✓ Emergency stop push button

a) Generating set control module DSE 7320 features:

- The module is used to monitor a mains supply and starts and stops a standby generating set
- ✓ Micro-processor based design
- ✓ Automatic control of mains and generator contactors
- ✓ Monitors engine performance and AC power output
- ✓ LED alarm indication
- ✓ Front panel configuration of timers and alarm trip points
- ✓ Easy push button control
- STOP/RESET MANUAL -TEST- AUTO MUTE ALARM START

b) Metering via LED display:

- ✓ Generator Volts (L-L / L-N)
- ✓ Engine oil pressure (PSI-Bar)
- ✓ Generator Ampere (L1,L2,L3)
- ✓ Engine temperature (° C&° F)
- ✓ Generator Frequency (Hz)
- ✓ Plant battery volts
- ✓ Engine hours run
- ✓ Mains Volts (Ph-Ph/Ph-N)
- ✓ Generator kVA, kWh
- ✓ Generator kW as % of rated kW setting
- \checkmark Generator Cos (σ)

2. Power Outlet Terminal Board Mounted on the Genset Base Frame

OPTIONAL EQUIPMENTS

Diesel Engine

✓ Oil heater

Alternator

- ✓ 3/4 Pole Output Circuit Breaker
- ✓ Anti-condensation Heater

Panel

- ✓ Charge ammeter
- ✓ Transfer Switch 3 Pole
- ✓ Transfer Switch 4 Pole
- ✓ Earth Fault ,single set

Accessories

- ✓ Bulk fuel tank
- ✓ Automatic filling system
- ✓ Fuel-water separator filter
- ✓ Low fuel level alarm
- ✓ Residential silencer
- ✓ Enclosure or sound proof canopy
- ✓ Trailer
- ✓ Manual oil drain pump
- ✓ Tool kit for maintenance

DSE 7320

c) Alarms:

- Over and Under Speed
- ✓ Low and High Battery Volt.
- ✓ Start and Stop Failure
- ✓ Charge fail
- ✓ Over Current
- ✓ Under / Over Generator Voltage
- ✓ Low Oil Pressure
- ✓ Emergency stop
- ✓ High engine temperature
- ✓ kW overload
- ✓ Unbalanced load
- ✓ Independent earth fault trip

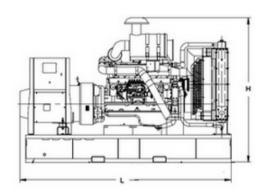
d) LED indications

Four configurable LED's like:

- ✓ Mains available
- ✓ Generator available
- ✓ Mains on load
- ✓ Generator on load



CHASSIS

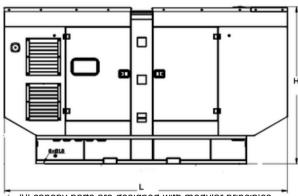


- ✓ The complete gen-set is mounted as whole on a heavy-duty fabricated, steel base frame
- ✓ Anti-vibration pads are fixed between the engine/ alternator feet and the base frame
- ✓ Base frame design incorporates an integral fuel tank (Up to 750 kVA)
 ✓ The generating set can be lifted or carefully pushed / pulled by the base frame
- ✓ Dial type fuel gauge and drain plug on the fuel tank
- ✓ Forklift pockets within base frame (up to 500kVA)

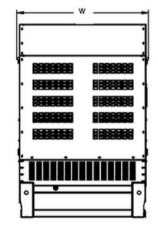
DIMENSIONS

OPEN TYPE							
DIMENSIONS (LxWxH)	mm	3457x1420x2187					
DRY WEIGHT	kg	3900					
SOUND ATTENUATED TYPE							
SOUN	D ATTENU	ATED TYPE					
SOUN DIMENSIONS (LxWxH)	D ATTENU	ATED TYPE 5022x1652x2475					

CANOPY



- All canopy parts are designed with modular principles
- Without welding assembly
- Doors on each side
- All metal canopy parts are painted by electrostatic polyester powder paint



- Exhaust silencer is protected against environment influences
- Thermally insulated engine exhaust system ✓
- ✓ Emergency stop push button is installed outside of the canopy
- Easy lifting and moving ✓
- √ Easy maintenance and operation

Aksa Power Generation Evren Mah.Gulbahar Caddesi 1.Sokak Gunesli-Istanbul-TURKEY Tel:+90 212 478 66 66 Fax:+90 212 657 55 16 E-mail: aksa@aksapowergen.com www.aksapowergen.com Aksa Power Generation is a member of www.aksa.com.tr