POWER YOUR FUTURE

APD-EPAP9









9 - 11.25 kW **POWERED by PERKINS**

DIESEL GENERATING SET 480/277 V, 208/120V - 60 Hz

MODEL			APD-EPAP9
Power Pf. 0.8	Standby	kVA	11.25
		kW	9
	Prime	kVA	10
		kW	8

Standby: Continuous running at variable load for duration of an emergency. No overload is permitted on these ratings. In accordance with ISO 3046 : Continuous running at variable load for unlimited periods with 10% overload available for 1 hour in any 12 hour period. In accordance with ISO 8528,ISO 3046.

- · High quality, reliable and complete power unit
- Compact design
- · Easy start and maintenance possibility
- · Every generating set is subject to a comprehensive test program which includes full load testing and checking and providing of all control and safety shut down functions testing
- Full engineered with a wide range of options and accessories: Canopy, sound proof canopy and on road trailer

ENGINE

- · Heavy duty Perkins diesel engine
- · Four stroke, water cooled, turbocharged
- Direct injection fuel system
- Merchnical governor system
- Replaceable fuel filter, oil filter and dry element air filter
- · Cooling radiator and fan
- Starter battery (with lead acid) including Rack and Cables
- Flexible fuel connection hoses and manual oil sump drain valve
- · Industrial capacity exhaust silencer and steel bellows
- · Jacket water heater(at automatic models)
- · Operation manuals and circuit diagram documents

ALTERNATOR

- · Brushless, single bearing system, flexible disc, 4 poles
- Insulation class H
- Standard degree of protection IP21 (*IP22/IP23 is avail.)
- · Self-exciting and self-regulating

- · Impregnation with tropicalised epoxy varnish
- Solid state Automatic Voltage Regulator
- Stator winding with 2/3 pitch for improved harmonics









Manufacturer reserves the right to make changes in model, technical specifications, color, equipment and accessories without prior notice.

ENGINE



PERKINS						
Model		403D-11G				
EPA Certification		INTERIM TIER 4				
Engine Power Output at rated rpm	BHP kWm HP	15.28 11.4 15.5				
Aspiration and Cooling	1 11	Natural				
Total Displacement	Cu.in. Litre	69.0178 1.131				
No. of Cylinders and Build		3-Inline				
Engine Speed	rpm	1800				
Bore and Stroke	inches mmxmm	3.031x3.188 77x81				
Compression Ratio		23:1				
Governor		Mechanical				
Starter Motor Voltage		12 V				
Fuel Consumption @ 100 % load		0.824				
Fuel Consumption @ 75% load	gal/hr	0.64				
Fuel Consumption @ 50% load		0.46				
Fuel Consumption @ 25% load		N/A				
Fuel Tank Capacity	gal. Litre	NA				
Oil Capacity	gal. Litre	1.293 4.9				
Coolant Capacity	gal. Litre	1.372 5.2				
Radiator Cooling Air	cfm m³/min	1419 40.2				
Air Intake – Engine	cfm m³/min	31.78 0.9				
Exhaust Gas Flow	cfm m³/min	77.69 2.2				
Standard operating temp degree of radiator	° C	40				
Sound Level @1 meter/@7 meter	dB	78/68				

ALTERNATOR

Model	Marathon-GM-8.6-4
Size(mm)	365x292x375
Design	Brushless single bearing, revolving field
Stator	2/3 pitch
Rotor	Single bearing, flexible disc
Insulation System	Class H
Standard Temperature Rise	125 °C Prime / 150 °C Stand by
Exciter Type	Self Excited(PMG excitation is optional)
Phase Rotation	A (U), B (V), C (W)
Alternator Cooling	Direct drive centrifugal blower fan
AC Waveform Total Harmonic Distortion	No load < 1.5%. Non distorting balanced linear load < 5%
Telephone Influence Factor (TIF)	<50 per NEMA MG1-22.43
Telephone Harmonic Factor (THF)	<2%

CONTROL SYSTEM

Control supervision and protection panel is mounted on the genset base frame. The control panel is equipped as follows:

1. Auto Mains Failure Control Panel

Panel equipments:

- ✓ Control with AMF module
- ✓ Static battery charger
- ✓ Emergency stop push button



DSE 7320

a) Generating set control module DSE 7320 features:

- The module is used to monitor a mains supply and starts and stops a standby generating set
- ✓ Micro-processor based design
- ✓ Automatic control of mains and generator contactors
- ✓ Monitors engine performance and AC power output
- ✓ LED alarm indication
- ✓ Front panel conguration of timers and alarm trip points
- ✓ Easy push button control STOP/RESET - MANUAL -TEST- AUTO - MUTE ALARM - START

b) Metering via LED display:

- ✓ Generator Volts (L-L / L-N)
- ✓ Engine oil pressure (PSI-Bar)
- √ Generator Ampere (L1,L2,L3)
- ✓ Engine temperature (° C&° F)
- ✓ Generator Frequency (Hz)
- ✓ Plant battery volts
- ✓ Engine hours run
- ✓ Mains Volts (Ph-Ph/Ph-N)
- ✓ Generator kVA, kWh
- ✓ Generator kW as % of rated kW setting
- ✓ Generator Cos (σ)

c) Alarms:

- ✓ Over and Under Speed
- ✓ Low and High Battery Volt.
- √ Start and Stop Failure
- √ Charge fail
- ✓ Over Current
- ✓ Under / Over Generator Voltage
- ✓ Low Oil Pressure
- √ Emergency stop
- √ High engine temperature
- √ kW overload
- ✓ Unbalanced load
- ✓ Independent earth fault trip

d) LED Indications

Four configurable LED's like:

- ✓ Mains available
- √ Generator available
- ✓ Mains on load
- ✓ Generator on load

2. Power Outlet Terminal Board Mounted on the Gen-set Base frame

OPTIONAL EQUIPMENTS

Diesel Engine

✓ Oil heater

Alternator

- √ 3/4 Pole Output Circuit Breaker
- ✓ Anti-condensation Heater

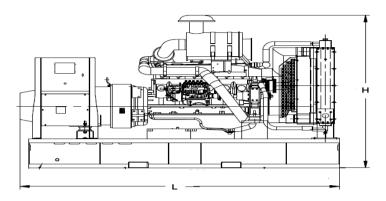
Panel


- √ Charge ammeter
- ✓ Transfer Switch 3 Pole
- ✓ Transfer Switch 4 Pole
- ✓ Earth Fault ,single set

Accessories

- ✓ Bulk fuel tank
- ✓ Automatic filling system
- ✓ Low fuel level alarm
- ✓ Residential silencer
- ✓ Enclosure or sound proof canopy
- ✓ Trailer
- ✓ Manual oil drain pump
- ✓ Tool kit for maintenance
- √ Fuel-water separator

CHASSIS



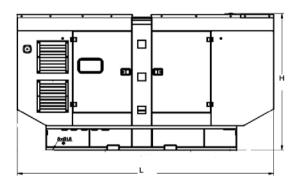


- √ The complete gen-set is mounted as whole on a heavy-duty fabricated, steel base frame
- ✓ Anti-vibration pads are fixed between the engine/ alternator feet and the base frame
- ✓ Base frame design incorporates an integral fuel tank (Up to 750 kVA) NON -UL
- The generating set can be lifted or carefully pushed/ pulled by the base frame
- ✓ Dial type fuel gauge and drain plug on the fuel tank
- ✓ Forklift pockets within base frame (up to 500kVA)

DIMENSIONS

OPEN TYPE							
DIMENSIONS (LxWxH)	inches mm	47.2x29.9x38.6 1200x760x982					
DRY WEIGHT	Lb. Kg	676 307					
SOUND ATTENUATED TYPE							
DIMENSIONS (LxWxH)	inches mm	60x32.4x44.37 1524x823x1127					
DRY WEIGHT	Lb. Kg	947 430					

CANOPY



- ✓ All canopy parts are designed with modular principles
- Without welding assembly
- ✓ Doors on each side
- ✓ All metal canopy parts are painted by electrostatic polyester powder paint
- Exhaust silencer is protected against environment influences
- Thermally insulated engine exhaust system
- Emergency stop push button is installed outside of the canopy
- Easy lifting and moving
- Easy maintenance and operation

AKSA USA

371 Exchange Street West Monroe, LA 71292 Tel:+1 318 855 8377 Fax:+1 318 855 8381

E-mail: sales@aksausa.com www.aksausa.com

Aksa Power Generation is a member of KAZANCI HOLDING