# APD-EPAP512

### **88** Perkins

KSa POWER GENERATIO



# DIESEL GENERATING SET 480/277 V, 208/120V - 60 Hz

MODEL			APD-EPAP512
Power Pf. 0.8	Standby	kVA	640
		kW	512
	Prime	kVA	583.75
		kW	467

Standby : Continuous running at variable load for duration of an emergency. No overload is permitted on these ratings. In accordance with ISO 3046.

Prime : Continuous running at variable load for unlimited periods with 10% overload available for 1 hour in any 12 hour period. In accordance with ISO 8528,ISO 3046.

- · High quality, reliable and complete power unit
- Compact design
- · Easy start and maintenance possibility
- Every generating set is subject to a comprehensive test program which includes full load testing and checking and providing of all control and safety shut down functions testing
- · Full engineered with a wide range of options and accessories: Canopy, sound proof canopy and on road trailer

### **ENGINE**

- Heavy duty Perkins diesel engine
- · Four stroke, water cooled, turbocharged
- Direct injection fuel system
- ECM governor system
- Replaceable fuel filter, oil filter and dry element air filter
- Cooling radiator and fan
- Starter battery (with lead acid) including Rack and Cables
- Flexible fuel connection hoses and manual oil sump drain valve
- · Industrial capacity exhaust silencer and steel bellows
- · Jacket water heater(at automatic models)
- · Operation manuals and circuit diagram documents

### **ALTERNATOR**

- · Brushless, single bearing system, flexible disc, 4 poles
- Insulation class H
- Standard degree of protection IP21 (\*IP22/IP23 is avail.)
- · Self-exciting and self-regulating

- Impregnation with tropicalised epoxy varnish
- Solid state Automatic Voltage Regulator
- Stator winding with 2/3 pitch for improved harmonics



Manufacturer reserves the right to make changes in model, technical specifications, color, equipment and accessories without prior notice.

# ENGINE

**88** Perkins

	PER	KINS	
Model		2506C-E15TAG3	
EPA Certification		TIER 2	
Engine Power Output at rated rpm	BHP kWm HP	728.1 543 738.7	
Aspiration and Cooling		Turbo charged	
Total Displacement	Cu.in. Litre	927.5 15.2	
No. of Cylinders and Build		6-Inline	
Engine Speed	rpm	1800	
Bore and Stroke	inches mmxmm	5.39x6.73 137x171	
Compression Ratio		16:1	
Governor		ECM	
Starter Motor Voltage		24 V	
Fuel Consumption @ 100 % load		31.94	
Fuel Consumption @ 75% load	aol/br	25.34	
Fuel Consumption @ 50% load	gal/hr	20.33	
Fuel Consumption @ 25% load		N/A	
Fuel Tank Capacity	gal. Litre	N/A	
Oil Capacity	gal. Litre	15.8 60	
Coolant Capacity	gal. Litre	15.3 58	
Radiator Cooling Air	cfm m³/min	30582.5 866	
Air Intake – Engine	cfm m³/min	1377.2 39	
Exhaust Gas Flow	cfm m³/min	3602.09 102	
Standard operating temp degree of radiator	°C	40	
Sound Level @1 meter / @ 7 meter	dB	89/83	
ALTERNATOR			
Model		Marathon-GM-8.6-4	
Size(mm)		365x292x375	
Design		Brushless single bearing, revolving field	
Stator		2/3 pitch	
Rotor		Single bearing, flexible disc	
Insulation System		Class H	
Standard Temperature Rise		125 °C Prime / 150 °C Stand by	
Exciter Type		Self Excited(PMG excitation is optional)	
Phase Rotation		A (U), B (V), C (W)	
Alternator Cooling		Direct drive centrifugal blower fan	
AC Waveform Total Harmonic Distortion		No load < 1.5%. Non distorting balanced linear load < 5%	
Telephone Influence Factor (TIF)		<50 per NEMA MG1-22.43	
Telephone Harmonic Factor (THF)		<2%	

# **CONTROL SYSTEM**

Control supervision and protection panel is mounted on the genset base frame. The control panel is equipped as follows:

#### 1. Auto Mains Failure Control Panel

Panel equipments:

- ✓ Control with AMF module
- ✓ Static battery charger
- ✓ Emergency stop push button

#### a) Generating set control module DSE 7320 features:

- The module is used to monitor a mains supply and starts and stops a standby generating set
- ✓ Micro-processor based design
- ✓ Automatic control of mains and generator contactors
- $\checkmark\,$  Monitors engine performance and AC power output
- ✓ LED alarm indication
- ✓ Front panel conguration of timers and alarm trip points
- Easy push button control STOP/RESET - MANUAL –TEST- AUTO – MUTE ALARM – START

#### b) Metering via LED display:

- ✓ Generator Volts (L-L / L-N)
- ✓ Engine oil pressure (PSI-Bar)
- ✓ Generator Ampere (L1,L2,L3)
- ✓ Engine temperature (° C&° F)
- ✓ Generator Frequency (Hz)
- ✓ Plant battery volts
- ✓ Engine hours run✓ Mains Volts (Ph-Ph/Ph-N)
- Iviains voits (Pn-Ph/P
  Operation (A) (A) (A)
- ✓ Generator kVA, kWh
- ✓ Generator kW as % of rated kW setting
- ✓ Generator Cos ( $\sigma$ )



DSE 7320

#### c) Alarms:

- ✓ Over and Under Speed
- ✓ Low and High Battery Volt.
- ✓ Start and Stop Failure
- ✓ Charge fail
- ✓ Over Current
- ✓ Under / Over Generator Voltage
- ✓ Low Oil Pressure
- ✓ Emergency stop
- ✓ High engine temperature
- ✓ kW overload
- ✓ Unbalanced load
- ✓ Independent earth fault trip

#### d) LED Indications

- Four configurable LED's like:
- ✓ Mains available
- ✓ Generator available
- ✓ Mains on load
- ✓ Generator on load

#### 2. Power Outlet Terminal Board Mounted on the Gen-set Base frame

# **OPTIONAL EQUIPMENTS**

#### **Diesel Engine**

✓ Oil heater

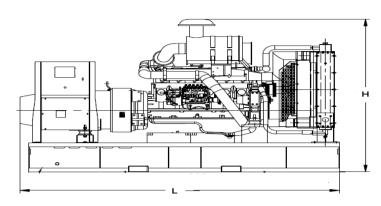
#### **Alternator**


- ✓ 3/4 Pole Output Circuit Breaker
- ✓ Anti-condensation Heater
- Panel
- ✓ Charge ammeter
- ✓ Transfer Switch 3 Pole
- ✓ Transfer Switch 4 Pole
- ✓ Earth Fault ,single set

#### Accessories

- ✓ Bulk fuel tank
- ✓ Automatic filling system
- ✓ Low fuel level alarm
- ✓ Residential silencer
  - ✓ Enclosure or sound proof canopy
- ✓ Trailer
- ✓ Manual oil drain pump
- ✓ Tool kit for maintenance
- ✓ Fuel-water separator

# **CHASSIS**



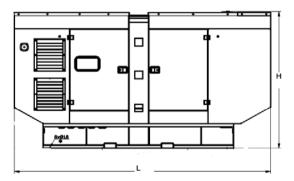


- $\checkmark$  The complete gen-set is mounted as whole on a heavy-duty fabricated, steel base frame
- $\checkmark$  Anti-vibration pads are fixed between the engine/ alternator feet and the base frame
- ✓ Base frame design incorporates an integral fuel tank (Up to 750 kVA) NON -UL
- $\checkmark$  The generating set can be lifted or carefully pushed/ pulled by the base frame
- $\checkmark\,$  Dial type fuel gauge and drain plug on the fuel tank
- ✓ Forklift pockets within base frame (up to 500kVA)

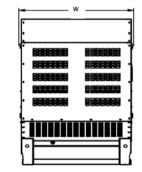
# DIMENSIONS

OPEN TYPE							
DIMENSIONS (LxWxH)	inches mm	<u>135x55.9x86.1</u> 3430x1420x2187					
DRY WEIGHT	Lb. Kg	8590 3896					
SOUND ATTENUATED TYPE							
DIMENSIONS (LxWxH)	inches mm	<u>197.7x65x97.4</u> 5022x1652x2475					
DRY WEIGHT	Lb. Kg	10782 4891					

# CANOPY



- $\checkmark\,$  All canopy parts are designed with modular principles
- ✓ Without welding assembly
- ✓ Doors on each side
- ✓ All metal canopy parts are painted by electrostatic polyester powder paint



✓ Exhaust silencer is protected against environment influences

- Thermally insulated engine exhaust system
  Emergency stop push button is installed out
- Emergency stop push button is installed outside of the canopy
- Easy lifting and moving
- ✓ Easy maintenance and operation

AKSA USA 371 Exchange Street West Monroe, LA 71292 Tel:+1 318 855 8377 Fax:+1 318 855 8381 E-mail: sales@aksausa.com www.aksausa.com Aksa Power Generation is a member of