APD-EPAP20S

88 Perkins

Sa POWER





20 - 18 kW **POWERED by PERKINS**

DIESEL GENERATING SET 240/120V - 60 Hz - Single Phase

MODEL			APD-EPAP20S
Power Pf. 0.8	Standby	kVA	20
		kW	16
	Prime	kVA	18
		kW	14.4

Standby : Continuous running at variable load for duration of an emergency. No overload is permitted on these ratings. In accordance with ISO 3046

: Continuous running at variable load for unlimited periods with 10% overload available for 1 hour in any 12 hour period. In accordance with ISO 8528,ISO 3046.

- · High guality, reliable and complete power unit
- Compact design
- · Easy start and maintenance possibility
- · Every generating set is subject to a comprehensive test program which includes full load testing and checking and providing of all control and safety shut down functions testing
- · Full engineered with a wide range of options and accessories: Canopy, sound proof canopy and on road trailer

ENGINE

- · Heavy duty Perkins diesel engine
- · Four stroke, water cooled, turbocharged
- Direct injection fuel system
- Merchnical governor system
- Replaceable fuel filter, oil filter and dry element air filter
- · Cooling radiator and fan
- Starter battery (with lead acid) including Rack and Cables
- Flexible fuel connection hoses and manual oil sump drain valve
- · Industrial capacity exhaust silencer and steel bellows
- · Jacket water heater(at automatic models)
- · Operation manuals and circuit diagram documents

ALTERNATOR

- · Brushless, single bearing system, flexible disc, 4 poles
- Insulation class H
- Standard degree of protection IP21 (*IP22/IP23 is avail.)
- · Self-exciting and self-regulating

- · Impregnation with tropicalised epoxy varnish
- Solid state Automatic Voltage Regulator
- Stator winding with 2/3 pitch for improved harmonics



ISO 9001

Manufacturer reserves the right to make changes in model, technical specifications, color, equipment and accessories without prior notice.

ENGINE

88 Perkins

PERKINS				
Model		404D-22G		
EPA Certification		INTERIM TIER 4		
Engine Power Output at rated rpm	BHP kWm HP	32.04 23.9 32.5		
Aspiration and Cooling		Natural		
Total Displacement	Cu.in. Litre	135.228 2.216		
No. of Cylinders and Build		4-Inline		
Engine Speed	rpm	1800		
Bore and Stroke	inches mmxmm	3.307x3.937 84x100		
Compression Ratio		23.3:1		
Governor		Mechanical		
Starter Motor Voltage		12 V		
Fuel Consumption @ 100 % load		1.637		
Fuel Consumption @ 75% load	gal/hr	1.267		
Fuel Consumption @ 50% load	gai/m	0.924		
Fuel Consumption @ 25% load		0.409		
Fuel Tank Capacity	gal. Litre	N/A		
Oil Capacity	gal. Litre	2.797 10.6		
Coolant Capacity	gal. Litre	1.847 7		
Radiator Cooling Air	cfm m³/min	1419 40.2		
Air Intake – Engine	cfm m³/min	61.44 1.74		
Exhaust Gas Flow	cfm m³/min	153.26 4.34		
Standard operating temp degree of radiator	°C	40		
Sound Level @1 meter / @ 7 meter	dB	TBD		
ALTERNATOR				

Model	Marathon-GM-8.6-4
Size(mm)	365x292x375
Design	Brushless single bearing, revolving field
Stator	2/3 pitch
Rotor	Single bearing, flexible disc
Insulation System	Class H
Standard Temperature Rise	125 °C Prime / 150 °C Stand by
Exciter Type	Self Excited(PMG excitation is optional)
Phase Rotation	A (U), B (V), C (W)
Alternator Cooling	Direct drive centrifugal blower fan
AC Waveform Total Harmonic Distortion	No load < 1.5%. Non distorting balanced linear load < 5%
Telephone Influence Factor (TIF)	<50 per NEMA MG1-22.43
Telephone Harmonic Factor (THF)	<2%

CONTROL SYSTEM

Control supervision and protection panel is mounted on the genset base frame. The control panel is equipped as follows:

1. Auto Mains Failure Control Panel

Panel equipments:

- ✓ Control with AMF module
- ✓ Static battery charger
- ✓ Emergency stop push button

a) Generating set control module DSE 7320 features:

- The module is used to monitor a mains supply and starts and stops a standby generating set
- ✓ Micro-processor based design
- ✓ Automatic control of mains and generator contactors
- $\checkmark\,$ Monitors engine performance and AC power output
- ✓ LED alarm indication
- ✓ Front panel conguration of timers and alarm trip points
- Easy push button control STOP/RESET - MANUAL –TEST- AUTO – MUTE ALARM – START

b) Metering via LED display:

- ✓ Generator Volts (L-L / L-N)
- ✓ Engine oil pressure (PSI-Bar)
- ✓ Generator Ampere (L1,L2,L3)
- ✓ Engine temperature (° C&° F)
- ✓ Generator Frequency (Hz)
- ✓ Plant battery volts
- ✓ Engine hours run✓ Mains Volts (Ph-Ph/Ph-N)
- Iviains voits (Pn-Ph/P
 Operation (A) (A) (A)
- ✓ Generator kVA, kWh
- ✓ Generator kW as % of rated kW setting
- ✓ Generator Cos (σ)



DSE 7320

c) Alarms:

- ✓ Over and Under Speed
- ✓ Low and High Battery Volt.
- ✓ Start and Stop Failure
- ✓ Charge fail
- ✓ Over Current
- ✓ Under / Over Generator Voltage
- ✓ Low Oil Pressure
- ✓ Emergency stop
- ✓ High engine temperature
- ✓ kW overload
- ✓ Unbalanced load
- ✓ Independent earth fault trip

d) LED Indications

- Four configurable LED's like:
- ✓ Mains available
- ✓ Generator available
- ✓ Mains on load
- ✓ Generator on load

2. Power Outlet Terminal Board Mounted on the Gen-set Base frame

OPTIONAL EQUIPMENTS

Diesel Engine

✓ Oil heater

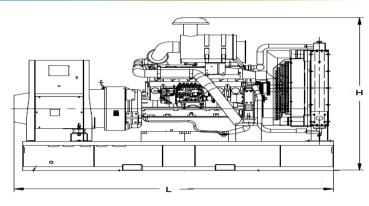
Alternator


- ✓ 3/4 Pole Output Circuit Breaker
- ✓ Anti-condensation Heater
- Panel
- ✓ Charge ammeter
- ✓ Transfer Switch 3 Pole
- ✓ Transfer Switch 4 Pole
- ✓ Earth Fault ,single set

Accessories

- ✓ Bulk fuel tank
- ✓ Automatic filling system
- ✓ Low fuel level alarm
- ✓ Residential silencer
 - ✓ Enclosure or sound proof canopy
- ✓ Trailer
- ✓ Manual oil drain pump
- ✓ Tool kit for maintenance
- ✓ Fuel-water separator

CHASSIS





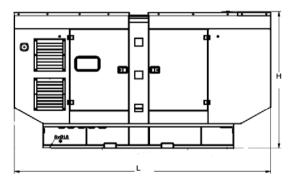
 \checkmark The complete gen-set is mounted as whole on a heavy-duty fabricated, steel base frame

- \checkmark Anti-vibration pads are fixed between the engine/ alternator feet and the base frame
- ✓ Base frame design incorporates an integral fuel tank (Up to 750 kVA) NON -UL
- \checkmark The generating set can be lifted or carefully pushed/ pulled by the base frame
- $\checkmark\,$ Dial type fuel gauge and drain plug on the fuel tank
- ✓ Forklift pockets within base frame (up to 500kVA)

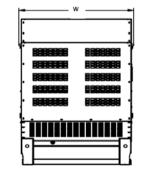
DIMENSIONS

OPEN TYPE						
DIMENSIONS (LxWxH)	inches mm	<u>59.1x35.4x46.2</u> 1500x900x1172				
DRY WEIGHT	Lb. Kg	<u>1444</u> 655				
SOUND ATTENUATED TYPE						
	inches	76.3x37.91x47.8				
DIMENSIONS (LxWxH)	mm	1938x963x1215				

CANOPY



- ✓ All canopy parts are designed with modular principles
- ✓ Without welding assembly
- ✓ Doors on each side
- ✓ All metal canopy parts are painted by electrostatic polyester powder paint



✓ Exhaust silencer is protected against environment influences

- Thermally insulated engine exhaust system
 Emergency stop push button is installed out
- Emergency stop push button is installed outside of the canopy
- Easy lifting and moving
- ✓ Easy maintenance and operation

AKSA USA 371 Exchange Street West Monroe, LA 71292 Tel:+1 318 855 8377 Fax:+1 318 855 8381 E-mail: sales@aksausa.com www.aksausa.com Aksa Power Generation is a member of